UNITED STATES SECURITIES AND EXCHANGE COMMISSION Washington, D.C. 20549

FORM 8-K

CURRENT REPORT

PURSUANT TO SECTION 13 OR 15(D) OF THE SECURITIES EXCHANGE ACT OF 1934

Date of Report (Date of earliest event reported): June 6, 2022 (June 6, 2022)

Global Medical REIT Inc.

(Exact name of registrant as specified in its charter)

Maryland (State or Other Jurisdiction of Incorporation) **001-37815** (Commission File Number)

46-4757266 (I.R.S. Employer Identification No.)

2 Bethesda Metro Center, Suite 440
Bethesda, MD
20814
(Address of Principal Executive Offices)
(Zip Code)

(202) 524-6851

(Registrant's Telephone Number, Including Area Code)

Not Applicable

(Former name or former address, if changed since last report)

Check the appropriate box below if the Form 8-K filing is intended to simultaneously satisfy the filing obligation of the registrant under any of the following provisions:

☐ Written communications pursuant to Rule 425 under the Secur	ities Act (17 CFR 230.425)	
☐ Soliciting material pursuant to Rule 14a-12 under the Exchang	ge Act (17 CFR 240.14a-12)	
☐ Pre-commencement communications pursuant to Rule 14d-2(b	o) under the Exchange Act (17 CFR 240.	14d-2(b))
☐ Pre-commencement communications pursuant to Rule 13e-4(c	e) under the Exchange Act (17 CFR 240.	13e-4(c))
Securities registered pursuant to Section 12(b) of the Act:		
Title of each class:	Trading Symbols:	Name of each exchange on which registered:
Common Stock, par value \$0.001 per share Series A Preferred Stock, par value \$0.001 per share	GMRE GMRE PrA	NYSE NYSE
Indicate by check mark whether the registrant is an emerging gro Securities Exchange Act of 1934 (17 CFR §240.12b-2).	owth company as defined in Rule 405 o	f the Securities Act of 1933 (17 CFR §230.405) or Rule 12b-2 of the
Emerging growth company □		
If an emerging growth company, indicate by check mark if the reaccounting standards provided pursuant to Section 13(a) of the Ex	C	ded transition period for complying with any new or revised financial

Item 7.01 Regulation FD Disclosure.

On June 6, 2022, Global Medical REIT Inc. (the "Company") updated a presentation concerning the Company on its website, www.globalmedicalreit.com, on the "Investors" page. A copy of the investor presentation is furnished as Exhibit 99.1 to this Current Report on Form 8-K and is incorporated herein solely for purposes of this Item 7.01 disclosure. Such investor presentation shall not be deemed "filed" for any purpose, including for the purposes of Section 18 of the Securities Exchange Act of 1934, as amended (the "Exchange Act"), or otherwise subject to the liabilities of that Section. The information in this Item 7.01, as well as Exhibit 99.1, shall not be deemed incorporated by reference into any filing under the Securities Act of 1933, as amended, or the Exchange Act regardless of any general incorporation language in such filing.

Item 9.01 Financial Statements and Exhibits.

(d) Exhibits

Exhibit No.	Description Investor Presentation dated June 6, 2022.
104	Cover Page Interactive Data File (embedded within the Inline XBRL document)

SIGNATURES

Pursuant to the requirements of the Securities Exchange Act of 1934, the registrant has duly caused this report to be signed on its behalf by the undersigned hereunto duly authorized.

Global Medical REIT Inc.

By: /s/ Jamie A. Barber

Jamie A. Barber

Secretary and General Counsel

Date: June 6, 2022





Our goal is to deliver attractive, risk-adjusted returns by investing in quality healthcare assets.

As a primarily net-leased medical office real estate investment trust (REIT), we target properties operated by profitable healthcare systems or physician groups that are at the forefront of delivering needed care in their local communities.



COMPANY HIGHLIGHTS



- Focused growth strategy with proven results; acquired over \$1.4 billion since IPO, with \$189 million during 2021, \$98 million year to date and \$44 million under contract*
- Strategically curated, high-quality portfolio with excellent diversification across tenant/operators and markets
- Strong asset management team, which drives tenant satisfaction, value creation, and incremental opportunities to expand relationships
- Strong balance sheet with 43.7% leverage ratio as of March 31, 2022 and \$135 million of available capacity*
- Experienced and proven leadership team, aligned with stockholders and committed to corporate responsibility

*As of June 3, 2022. 4





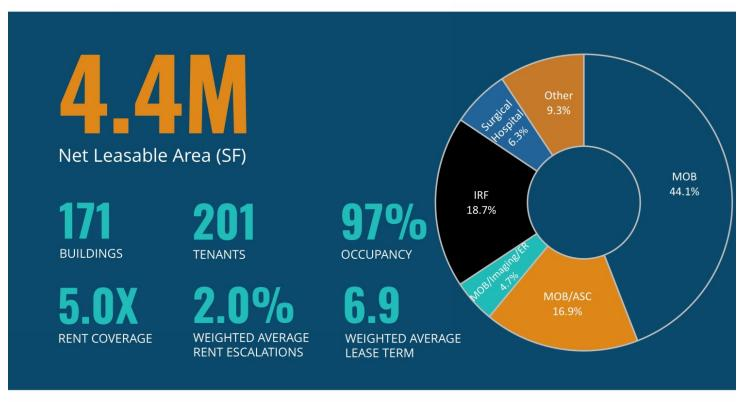


6.5% Dividend Yield*

*Based on closing price of the Company's common stock as of \$12.79 on June 3, 2022

HIGH PERFORMING REAL ESTATE AT THE FOREFRONT OF HEALTHCARE





Percentage of annualized base rent as of March 31, 2022.



INVESTING IN THE FUTURE OF HEALTHCARE







/



Chief Investment Officer

A DISTINCT APPROACH



DISCIPLINED MARKET SELECTION

- Bedroom communities
- Secondary markets with favorable demand drivers
- Positioned to benefit from decentralization trends



STRINGENT UNDERWRITING AND DUE DILIGENCE Uncover mispriced

- acquisition opportunities
- Sustainable cash flows
- Attractive lease coverage ratios



RIGOROUS TENANT AND FACILITY

- IDENTIFICATION

 Healthcare systems and physician groups with a strong regional footprint
- Essential or missioncritical services
- Off-campus, purpose-built



RESILIENT FINANCIAL STRUCTURE

- Longer-term leases
- Annual rent escalations





INVESTING IN THE FUTURE OF HEALTHCARE



As American's choose to age in place, demand for conveniently located healthcare will continue to increase.

of Americans age 50 and older want to age in place.1

of seniors between the ages of 60 and 70 find it "very easy" to live independently.2

Source: WebMD
 Source: aginginplace.org





Our pipeline is full of opportunity, but it's our distinct strategy and due diligence that allows us to execute the right deals to drive value.

\$20B Medical Office and In-Patient Real Estate Transactions Annually

\$2B in Targeted Markets, Property Types and Cap Rate Range

\$800M Investigated/Reviewed

~\$200M in Completed Deals in 2021

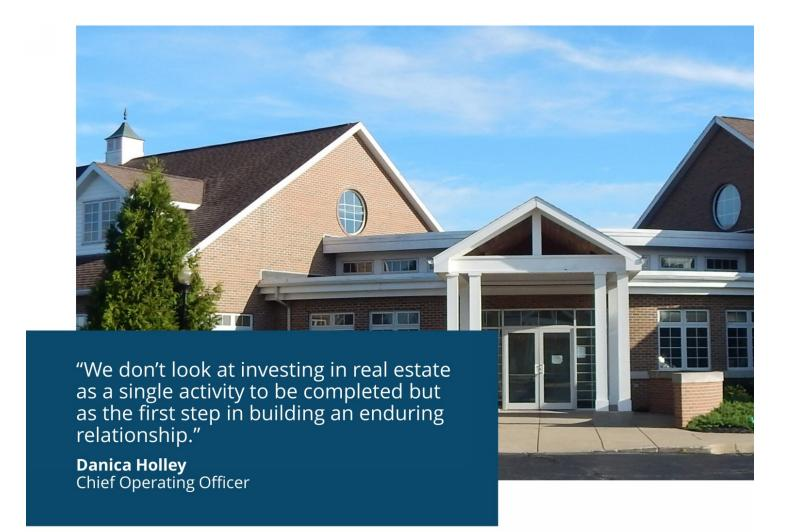








As of March 31, 2022.



PROFITABLE, STRONG HEALTHCARE TENANTS

NOT-FOR-PROFIT HEALTH SYSTEMS AFFILIATIONS









































FOR-PROFIT SYSTEMS AFFILIATIONS AND SURGICAL OPERATOR PARTNERSHIPS







































DOMINANT LOCAL PHYSICIAN GROUPS











Physicians'
Primary
Care***





































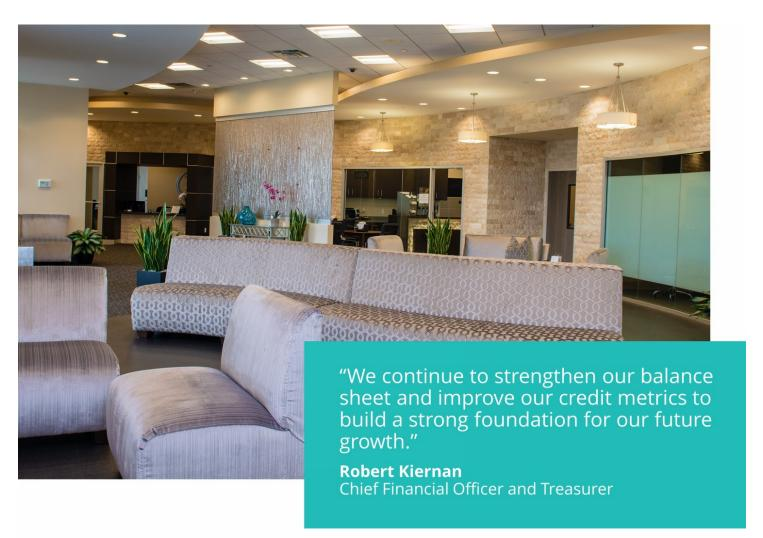




"With an attentive, flexible and creative approach, Global Medical REIT worked with us to structure a transaction that met our goals and helped propel our growth. GMRE has been a helpful partner and resource since our closing."

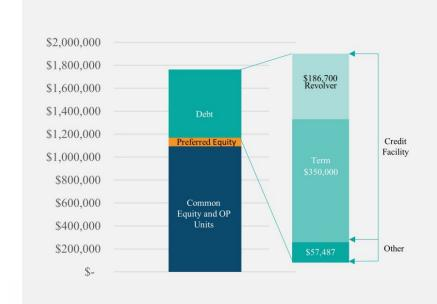
David Harano former CEO, Gastro One







STRONG CAPITAL STRUCTURE PROVIDING ACCESS TO MULTIPLE CAPITAL SOURCES



LIQUIDITY METRICS

- 43.7% leverage ratio
- Multiple sources of capital, including: OP Units, ATM, Preferred equity, secured and unsecured debt
- \$1.9 million cash on hand

As of March 31, 2022.

INSTITUTIONAL KNOWLEDGE, HANDS-ON APPROACH





Jeffrey Busch—Chairman, Chief Executive Officer and President

20+ years of experience in healthcare, real estate development, management and investment



Robert Kiernan—Chief Financial Officer and Treasurer

30+ years of experience in financial accounting, reporting and management, with extensive experience in SEC reporting and SOX compliance



Alfonzo Leon—Chief Investment Officer

19+ years of experience in real estate finance and has completed \$3 billion of transactions



Danica Holley—Chief Operating Officer

19+ years of management and business development experience



Jamie Barber—General Counsel and Corporate Secretary

15+ years of experience with SEC compliance and reporting matters, corporate governance, investment banking and REIT-related capital markets

HIGHLY SKILLED AND DIVERSE BOARD



Jeffrey Busch—Chairman, Chief Executive Officer and President

20+ years of experience in healthcare, real estate development, management and investment.

Matthew Cypher, PH.D—ESG Committee Chair, Nominating and Governance Committee Member

Professor at Georgetown University's McDonough School of Business where he serves as the director of the Real Estate Finance Initiative.

Henry Cole—Lead Independent Director, Compensation Committee Chair, Audit Committee Member

40+ years of successful executive management and implementation of health and medical programs involving innovations in technology, market development and service delivery.

Paula Crowley—Audit Committee Member, Compensation Committee Member, ESG Committee Member

40+ years of real estate experience including cofounding Anchor Health Properties in 1987, now Brinkman Management and Development.

Ronald Marston—Nominating and Governance Committee Chair, Compensation Committee Member

40+ years of experience in healthcare and is known as an international authority on healthcare systems and trends.

Dr. Roscoe Moore, Jr.—Compensation Committee Member, Nominating and Governance Committee Member

Until his retirement, served with the United States Department of Health and Human Services and for the last 12 years of his career was responsible for global development support.

Lori Wittman—Audit Committee Chair, Nominating and Governance Committee Member, ESG Committee Member

Decades of experience in senior finance and capital market positions at leading REITs and healthcare real estate development companies.

Zhang Huiqi—Director

Serves as non-Executive Director of Xingye Wulian Service Group Co. Ltd, and the supervisor for Henan Hongguang Real Estate Limited and Henan Zensun Corporate Development Group Company Limited.

COMMITTED TO CORPORATE RESPONSIBILITY

- Continuing to collect tenant data for energy consumption, carbon emissions and efficiency
- Board of Directors formed an ESG Committee for oversight of corporate sustainability issues
- Approaching our 3rd GRESB submission
- Completed an Employee Engagement Survey to capture information on employee engagement, demographic data, and work satisfaction
- Board of Directors 33% women and 55% of individuals from underrepresented groups
- Member of National Association of Corporate Directors







FORWARD LOOKING STATEMENT



This presentation is for informational purposes only and does not constitute an offer to sell, or a solicitation of offers to purchase, Global Medical REIT Inc.'s (the "Company", or "GMRE") securities. The information contained in this presentation does not purport to be complete and should not be relied upon as a basis for making an investment decision in the Company's securities. This presentation also contains statements that, to the extent they are not recitations of historical fact, constitute "forward-looking statements." Forward-looking statements are typically identified by the use of terms such as "may," "should," "expect," "could," "intend," "plan," "anticipate," "estimate," "believe," "continue," "predict," "potential" or the negative of such terms and other comparable terminology. The forward-looking statements included herein are based upon the Company's current expectations, plans, estimates, assumptions and beliefs that involve numerous risks and uncertainties. Assumptions relating to the foregoing involve judgments with respect to, among other things, future economic, competitive and market conditions and future business decisions, all of which are difficult or impossible to predict accurately and many of which are beyond the Company's control. Although the Company believes that the expectations reflected in such forward-looking statements are based on reasonable assumptions, the Company's actual results and performance could differ materially from those set forth in the forward-looking statements due to the impact of many factors including, but not limited to, those discussed under "Risk Factors" in the Company's Annual Report on Form 10-Q and any prospectus or prospectus supplement filed with the Securities and Exchange Commission ("SEC"). The Company undertakes no obligation to update or revise any such information for any reason after the date of this presentation, unless required by law.

This presentation includes information regarding certain of our tenants, which are not subject to SEC reporting requirements. The information related to our tenants contained in this report was provided to us by such tenants or was derived from publicly available information. We have not independently investigated or verified this information. We have no reason to believe that this information is inaccurate in any material respect, but we cannot provide any assurance of its accuracy. We are providing this data for informational purposes only.

DISCLOSURES



Rent Coverage Ratio

For purposes of calculating our portfolio weighted-average EBITDARM coverage ratio ("Rent Coverage Ratio"), we excluded creditrated tenants or their subsidiaries for which financial statements were either not available or not sufficiently detailed. These ratios are based on latest available information only. Most tenant financial statements are unaudited and we have not independently verified any tenant financial information (audited or unaudited) and, therefore, we cannot assure you that such information is accurate or complete. Certain other tenants (approximately 15% of our portfolio) are excluded from the calculation due to (i) lack of available financial information or (ii) receipt of significant COVID-19 relief funds that may cause reported coverage to differ materially from underlying performance. Additionally, our Rent Coverage Ratio adds back physician distributions and compensation. Management believes all adjustments are reasonable and necessary.

Additional Information

The information in this document should be read in conjunction with the Company's Annual Report on Form 10-K, Quarterly Reports on Form 10-Q, Current Reports on Form 8-K, and other information filed with, or furnished to, the SEC. You can access the Company's reports and amendments to those reports filed or furnished to the SEC pursuant to Section 13(a) or 15(d) of the Exchange Act in the "Investor Relations" section on the Company's website (www.globalmedicalreit.com) under "SEC Filings" as soon as reasonably practicable after they are filed with, or furnished to, the SEC. The information on or connected to the Company's website is not, and shall not be deemed to be, a part of, or incorporated into, this Earnings Supplemental. You also can review these SEC filings and other information by accessing the SEC's website at http://www.sec.gov.

Certain information contained in this package, including, but not limited to, information contained in our Top 10 tenant profiles is derived from publicly-available third-party sources. The Company has not independently verified this information and there can be no assurance that such information is accurate or complete.