UNITED STATES SECURITIES AND EXCHANGE COMMISSION Washington, D.C. 20549

FORM 8-K

CURRENT REPORT

PURSUANT TO SECTION 13 OR 15(D) OF THE SECURITIES EXCHANGE ACT OF 1934

Date of Report (Date of earliest event reported): November 14, 2022 (November 14, 2022)

Global Medical REIT Inc.

(Exact name of registrant as specified in its charter)

Maryland (State or Other Jurisdiction of Incorporation) **001-37815** (Commission File Number)

46-4757266 (I.R.S. Employer Identification No.)

2 Bethesda Metro Center, Suite 440
Bethesda, MD
20814
(Address of Principal Executive Offices)
(Zip Code)

(202) 524-6851

(Registrant's Telephone Number, Including Area Code)

Not Applicable

(Former name or former address, if changed since last report)

Check the appropriate box below if the Form 8-K filing is intended to simultaneously satisfy the filing obligation of the registrant under any of the following provisions:

☐ Written communications pursuant to Rule 425 under the Sec	eurities Act (17 CFR 230.425)	
☐ Soliciting material pursuant to Rule 14a-12 under the Exchange	nge Act (17 CFR 240.14a-12)	
☐ Pre-commencement communications pursuant to Rule 14d-2	2(b) under the Exchange Act (17 CFR 240.	14d-2(b))
☐ Pre-commencement communications pursuant to Rule 13e-4	(c) under the Exchange Act (17 CFR 240.1	(3e-4(c))
Securities registered pursuant to Section 12(b) of the Act:		
Title of each class:	Trading Symbols:	Name of each exchange on which registered:
Common Stock, par value \$0.001 per share	GMRE	NYSE
Series A Preferred Stock, par value \$0.001 per share	GMRE PrA	NYSE
Indicate by check mark whether the registrant is an emerging § Securities Exchange Act of 1934 (17 CFR §240.12b-2).	growth company as defined in Rule 405 of	f the Securities Act of 1933 (17 CFR §230.405) or Rule 12b-2 of the
Emerging growth company □		
If an emerging growth company, indicate by check mark if the accounting standards provided pursuant to Section 13(a) of the I	C	led transition period for complying with any new or revised financial

Item 7.01 Regulation FD Disclosure.

On November 14, 2022, Global Medical REIT Inc. (the "Company") updated a presentation concerning the Company on its website, www.globalmedicalreit.com, on the "Investors" page. A copy of the investor presentation is furnished as Exhibit 99.1 to this Current Report on Form 8-K and is incorporated herein solely for purposes of this Item 7.01 disclosure. Such investor presentation shall not be deemed "filed" for any purpose, including for the purposes of Section 18 of the Securities Exchange Act of 1934, as amended (the "Exchange Act"), or otherwise subject to the liabilities of that Section. The information in this Item 7.01, as well as Exhibit 99.1, shall not be deemed incorporated by reference into any filing under the Securities Act of 1933, as amended, or the Exchange Act regardless of any general incorporation language in such filing.

Item 9.01 Financial Statements and Exhibits.

(d) Exhibits

Exhibit No. 99.1	Description Investor Presentation dated November 14, 2022.
104	Cover Page Interactive Data File (embedded within the Inline XBRL document)

SIGNATURES

Pursuant to the requirements of the Securities Exchange Act of 1934, the registrant has duly caused this report to be signed on its behalf by the undersigned hereunto duly authorized.

Global Medical REIT Inc.

By: /s/ Jamie A. Barber

Jamie A. Barber Secretary and General Counsel

Date: November 14, 2022





Our goal is to deliver attractive, risk-adjusted returns by investing in quality healthcare assets.

As a primarily net-leased medical office real estate investment trust (REIT), we target properties operated by profitable healthcare systems or physician groups that are at the forefront of delivering needed care in their local communities.



COMPANY HIGHLIGHTS



- Focused growth strategy with proven results; acquired \$1.5 billion since IPO, with \$189 million during 2021, \$149 million year to date
- Strategically curated, high-quality portfolio with excellent diversification across tenant/operators and markets. As of September 30, 2022, portfolio occupancy rate was 97% and the weighted-average lease term was 6.4 years
- Strong asset management team, which drives tenant satisfaction, value creation, and incremental opportunities to expand relationships
- Strong balance sheet which, as of September 30, 2022, had (i) a 79% fixed-to-total debt ratio, (ii) overall weighted average interest rate of 3.9%, and (iii) \$250 million of available borrowing capacity
- Experienced and proven leadership team, aligned with stockholders and committed to corporate responsibility



A STRATEGY THAT DELIVERS VALUE



7,70/0
Weighted Average
Cap Rate

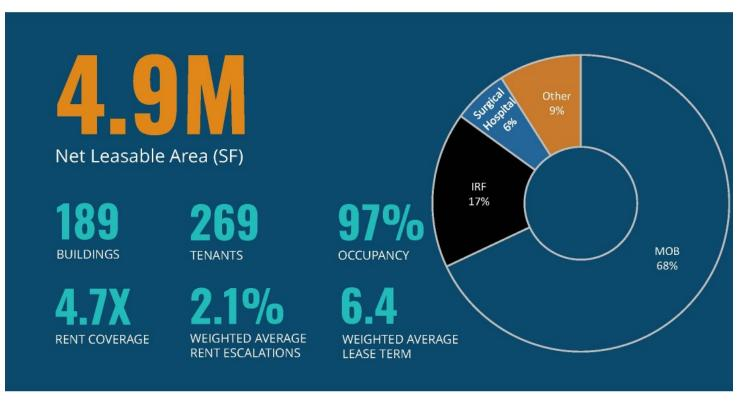
Market Cap

8.7°/o
Dividend Yield*

*Based on closing price of the Company's common stock of \$9.59 on November 11, 2022

HIGH PERFORMING REAL ESTATE AT THE FOREFRONT OF HEALTHCARE





Percentage of annualized base rent as of September 30, 2022.



INVESTING IN THE FUTURE OF HEALTHCARE

CITY HOSPITAL



City Hospital at White Rock - Dallas, TX



A DISTINCT APPROACH



DISCIPLINED MARKET SELECTION

- Bedroom communities
- Secondary markets with favorable demand drivers
- Positioned to benefit from decentralization trends



STRINGENT UNDERWRITING AND DUE DILIGENCE

- Uncover high retention/patient-centric acquisition opportunities
- Sustainable cash flows
- Attractive lease coverage ratios



RIGOROUS TENANT AND FACILITY IDENTIFICATION

- Healthcare systems and physician groups with a strong regional footprint
- Essential or missioncritical services
- Off-campus, purpose-built



RESILIENT FINANCIAL STRUCTURE

- Longer-term leases
- Annual rent escalations



INVESTING IN THE FUTURE OF HEALTHCARE



As American's choose to age in place, demand for conveniently located healthcare will continue to increase.

90%

of Americans age 50 and older want to age in place.¹

65%

of seniors between the ages of 60 and 70 find it "very easy" to live independently.²

1) Source: WebMD

2) Source: aginginplace.org

A LONG RUNWAY FOR ACCRETIVE GROWTH



Our pipeline is full of opportunity, but it's our distinct strategy and due diligence that allows us to execute the right deals to drive value.

\$20B Medical Office and Inpatient Real Estate Transactions Annually

\$2B in Targeted Markets, Property Types and Cap Rate Range

\$800M Investigated/Reviewed

~\$150M in Completed Deals in 2022

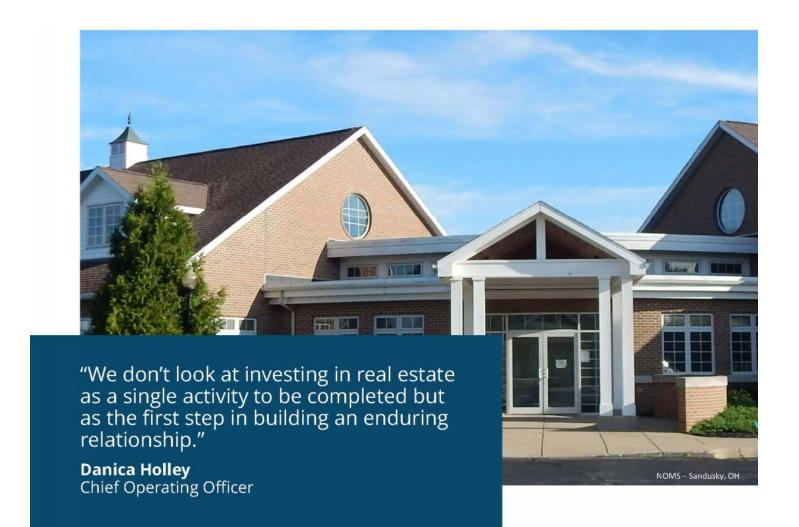


\$1.5B AND CONTINUING TO GROW





As of September 30, 2022.



PROFITABLE, STRONG HEALTHCARE TENANTS

NOT-FOR-PROFIT HEALTH SYSTEMS AFFILIATIONS









































FOR-PROFIT SYSTEMS AFFILIATIONS AND SURGICAL OPERATOR PARTNERSHIPS









































DOMINANT LOCAL PHYSICIAN GROUPS



















































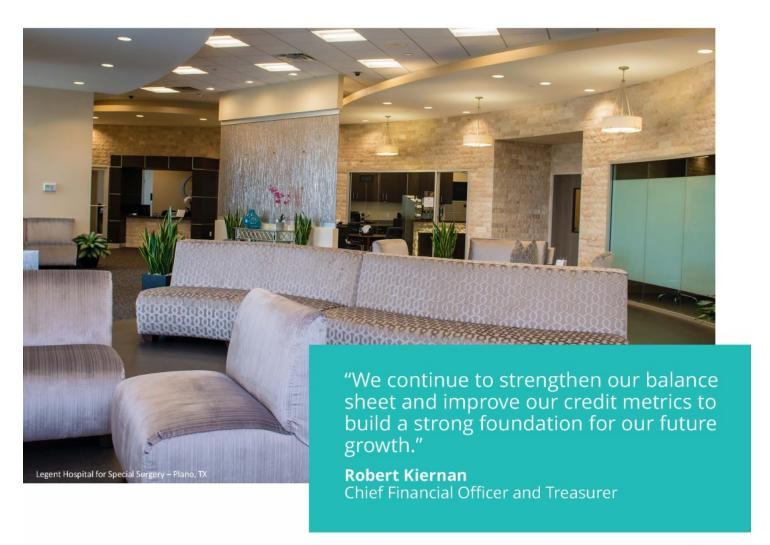




"With an attentive, flexible and creative approach, Global Medical REIT worked with us to structure a transaction that met our goals and helped propel our growth. GMRE has been a helpful partner and resource since our closing."

David Harano former CEO, Gastro One





PREDOMINATELY FIXED-RATE DEBT PROFILE AND ACCESS TO MULTIPLE CAPITAL SOURCES

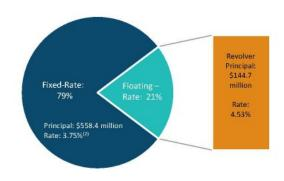


Debt Statistics	As of September 30, 2022
Total Gross Debt:	\$703 million
Fixed Rate Debt-to-Total Debt:	79%
Weighted Average Interest Rate:	3.90%
Weighted Average Maturity:	4.2 years

Liquidity Profile*		
Capital Source	Availability	
Unutilized Revolver Capacity	\$250 million	
Unutilized Common Equity ATM Capacity	\$298 million	

^{*} As of November 14, 2022

Fixed-to-Floating Rate Debt(1)



- (1) As of September 30, 2022.
- (2) Due to the Company's forward swap structures, the weighted average interest rate on fixed debt will improve over the next few years. Weighted average interest rates on the Company's fixed debt are expected to decrease to approximately 3.67% in 2023, 3.50% in 2024, and 3.43% in 2025, based on the Company's current leverage.

INSTITUTIONAL KNOWLEDGE, HANDS-ON APPROACH





Jeffrey Busch—Chairman, Chief Executive Officer and President

20+ years of experience in healthcare, real estate development, management and investment



Robert Kiernan—Chief Financial Officer and Treasurer

30+ years of experience in financial accounting, reporting and management, with extensive experience in SEC reporting and SOX compliance



Alfonzo Leon—Chief Investment Officer

20+ years of experience in real estate finance and has completed \$3 billion of transactions



Danica Holley—Chief Operating Officer

20+ years of management and business development experience



Jamie Barber—General Counsel and Corporate Secretary

15+ years of experience with SEC compliance and reporting matters, corporate governance, investment banking and REIT-related capital markets

HIGHLY SKILLED AND DIVERSE BOARD



Jeffrey Busch—Chairman, Chief Executive Officer and President

20+ years of experience in healthcare, real estate development, management and investment.

Matthew Cypher, PH.D—ESG Committee Chair, Nominating and Governance Committee Member

Professor at Georgetown University's McDonough School of Business where he serves as the director of the Real Estate Finance Initiative.

Henry Cole—Lead Independent Director, Compensation Committee Chair, Audit Committee Member

40+ years of successful executive management and implementation of health and medical programs involving innovations in technology, market development and service delivery.

Paula Crowley—Audit Committee Member, Compensation Committee Member, ESG Committee Member

40+ years of real estate experience including cofounding Anchor Health Properties in 1987, now Brinkman Management and Development.

Ronald Marston—Nominating and Governance Committee Chair, Compensation Committee Member

40+ years of experience in healthcare and is known as an international authority on healthcare systems and trends.

Dr. Roscoe Moore, Jr.—Compensation Committee Member, Nominating and Governance Committee Member

Until his retirement, served with the United States Department of Health and Human Services and for the last 12 years of his career was responsible for global development support.

Lori Wittman—Audit Committee Chair, Nominating and Governance Committee Member, ESG Committee Member

Decades of experience in senior finance and capital market positions at leading REITs and healthcare real estate development companies.

Zhang Huiqi—Director

Serves as non-Executive Director of Xingye Wulian Service Group Co. Ltd, and the supervisor for Henan Hongguang Real Estate Limited and Henan Zensun Corporate Development Group Company Limited.

COMMITTED TO CORPORATE RESPONSIBILITY

- Continuing to collect tenant data for energy consumption, carbon emissions and efficiency
- Board of Directors formed an ESG Committee for oversight of corporate sustainability issues
- Completed 3rd GRESB submission
- Completed an Employee
 Engagement Survey to capture
 information on employee
 engagement, demographic data, and
 work satisfaction
- Board of Directors 50% women and historically underrepresented minorities
- Member of National Association of Corporate Directors







FORWARD LOOKING STATEMENT



Certain statements contained herein may be considered "forward-looking statements" within the meaning of the Private Securities Litigation Reform Act of 1995, and it is the Company's intent that any such statements be protected by the safe harbor created thereby. These forward-looking statements are identified by their use of terms and phrases such as "anticipate," "believe," "could," "estimate," "expect," "intend," "may," "should," "plan," "predict," "project," "will," "continue" and other similar terms and phrases, including references to assumptions and forecasts of future results. Except for historical information, the statements set forth herein including, but not limited to, any statements regarding our earnings, our liquidity, our tenants' ability to pay rent to us, expected financial performance (including future cash flows associated with new tenants or the expansion of current properties), future dividends or other financial items; any other statements concerning our plans, strategies, objectives and expectations for future operations and future portfolio occupancy rates, our pipeline of acquisition opportunities and expected acquisition activity, including the timing and/or successful completion of any acquisitions and expected rent receipts on these properties, our expected disposition activity, including the timing and/or successful completion of any dispositions and the expected use of proceeds therefrom, and any statements regarding future economic conditions or performance are forward-looking statements. These forward-looking statements are based on our current expectations, estimates and assumptions and are subject to certain risks and uncertainties. Although the Company believes that the expectations, estimates and assumptions reflected in its forward-looking statements are reasonable, actual results could differ materially from those projected or assumed in any of the Company's forward-looking statements. Additional information concerning us and our business, including additional factors that could materially and adversely affect our financial results, include, without limitation, the risks described under Part I, Item 1A - Risk Factors, in our Annual Report on Form 10-K, our Quarterly Reports on Form 10-Q, and in our other filings with the SEC. You are cautioned not to place undue reliance on forward-looking statements. The Company does not intend, and undertakes no obligation, to update any forward-looking statement.

This presentation includes information regarding certain of our tenants, which are not subject to SEC reporting requirements. The information related to our tenants contained in this report was provided to us by such tenants or was derived from publicly available information. We have not independently investigated or verified this information. We have no reason to believe that this information is inaccurate in any material respect, but we cannot provide any assurance of its accuracy. We are providing this data for informational purposes only.

DISCLOSURES



Rent Coverage Ratio

For purposes of calculating our portfolio weighted-average EBITDARM coverage ratio ("Rent Coverage Ratio"), we excluded creditrated tenants or their subsidiaries for which financial statements were either not available or not sufficiently detailed. These ratios are based on latest available information only. Most tenant financial statements are unaudited and we have not independently verified any tenant financial information (audited or unaudited) and, therefore, we cannot assure you that such information is accurate or complete. Certain other tenants (approximately 16.4% of our portfolio) are excluded from the calculation due to (i) lack of available financial information or (ii) small tenant size. Additionally, included within 16.4% of non-reporting tenants is Pipeline Healthcare, which filed for Chapter 11 bankruptcy protection in October of 2022. Additionally, our Rent Coverage Ratio adds back physician distributions and compensation. Management believes all adjustments are reasonable and necessary.

Additional Information

The information in this document should be read in conjunction with the Company's Annual Report on Form 10-K, Quarterly Reports on Form 10-Q, Current Reports on Form 8-K, and other information filed with, or furnished to, the SEC. You can access the Company's reports and amendments to those reports filed or furnished to the SEC pursuant to Section 13(a) or 15(d) of the Exchange Act in the "Investor Relations" section on the Company's website (www.globalmedicalreit.com) under "SEC Filings" as soon as reasonably practicable after they are filed with, or furnished to, the SEC. The information on or connected to the Company's website is not, and shall not be deemed to be, a part of, or incorporated into, this Earnings Supplemental. You also can review these SEC filings and other information by accessing the SEC's website at http://www.sec.gov.

Certain information contained in this package, including, but not limited to, information contained in our Top 10 tenant profiles is derived from publicly-available third-party sources. The Company has not independently verified this information and there can be no assurance that such information is accurate or complete.