## UNITED STATES SECURITIES AND EXCHANGE COMMISSION

Washington, D.C. 20549

#### FORM 8-K

#### CURRENT REPORT

## PURSUANT TO SECTION 13 OR 15(D) OF THE SECURITIES EXCHANGE ACT OF 1934

Date of Report (Date of earliest event reported): June 4, 2018 (May 30, 2018)

#### **Global Medical REIT Inc.**

(Exact name of registrant as specified in its charter)

Maryland (State or Other Jurisdiction of Incorporation) **001-37815** (Commission File Number)

46-4757266 (I.R.S. Employer Identification No.)

2 Bethesda Metro Center, Suite 440 Bethesda, MD 20814

(Address of Principal Executive Offices) (Zip Code)

(202) 524-6851

(Registrant's Telephone Number, Including Area Code)

#### Not Applicable

(Former name or former address, if changed since last report)

Cho	eck the appropriate box below if the Form 8-K filing is intended to simultaneously satisfy the filing obligation of the registrant under any of the following provisions:
	Written communications pursuant to Rule 425 under the Securities Act (17 CFR 230.425)
	Soliciting material pursuant to Rule 14a-12 under the Exchange Act (17 CFR 240.14a-12)
	Pre-commencement communications pursuant to Rule 14d-2(b) under the Exchange Act (17 CFR 240.14d-2(b))
	Pre-commencement communications pursuant to Rule 13e-4(c) under the Exchange Act (17 CFR 240.13e-4(c))
	icate by check mark whether the registrant is an emerging growth company as defined in Rule 405 of the Securities Act of 1933 (17 CFR §230.405) or Rule 12b-2 of the urities Exchange Act of 1934 (17 CFR §240.12b-2).
Em	erging growth company □
	n emerging growth company, indicate by check mark if the registrant has elected not to use the extended transition period for complying with any new or revised financial ounting standards provided pursuant to Section 13(a) of the Exchange Act.

#### Item 5.07 Submission of Matters to a Vote of Security Holders.

At the 2018 annual meeting of stockholders of Global Medical REIT Inc. (the "Company") that was held on May 30, 2018, the Company's stockholders(i) elected the eight nominated directors to the Company's Board of Directors (the "Board"), (ii) approved, on an advisory basis, the compensation of the Company's named executive officers, (iii) recommended, on an advisory basis, that future advisory votes on named executive officer compensation be conducted every year, and (iv) ratified the appointment of MaloneBailey, LLP as the Company's independent registered public accounting firm for the year ending December 31, 2018. The full results of the matters voted on at the annual meeting of stockholders are set forth below:

#### **Proposal 1** — Election of Directors:

Nominee for Director	For	Withheld	<b>Broker Non-Votes</b>
Jeffrey Busch	10,983,735	198,961	8,596,140
Henry Cole	10,980,303	202,393	8,596,140
Matthew L. Cypher, Ph. D.	9,707,873	1,474,823	8,596,140
Zhang Jingguo	7,213,412	3,970,590	8,594,833
Ronald Marston	9,697,707	1,484,989	8,596,140
Dr. Roscoe Moore	9,708,910	1,473,786	8,596,140
Zhang Huiqi	7,211,419	3,972,583	8,594,833
Lori Beth Wittman	11,015,482	167,214	8,596,140

#### **Proposal 2** — Advisory Vote on Named Executive Officer Compensation:

For	Against	Abstain	<b>Broker Non-Votes</b>	
8 957 381	1 607 637	617 676	8 596 142	

#### Proposal 3 — Advisory Vote on the Frequency of Future Advisory Votes on Named Executive Officer Compensation:

1 Year	2 Years	3 Years	Abstain	<b>Broker Non-Votes</b>
10,062,430	58,088	742,939	319,236	8,596,143

#### Proposal 4 — Ratification of Appointment of Independent Registered Public Accounting Firm:

For	Against	Abstain	<b>Broker Non-Votes</b>	
19.594.011	75.298	108.220	1.307	

#### Item 7.01 Regulation FD Disclosure.

The Company issued a press release on June 4, 2018 regarding Lori Beth Wittman's election to the Company's Board. A copy of the press release is furnished as Exhibit 99.1 to this Current Report on Form 8-K and is incorporated herein solely for purposes of this Item 7.01 disclosure.

On June 4, 2018, the Company also updated an investor presentation concerning the Company on its website, www.globalmedicalreit.com, on the "Investors" page. A copy of the investor presentation is furnished as Exhibit 99.2 to this Current Report on Form 8-K and is incorporated herein solely for purposes of this Item 7.01 disclosure.

Such press release and investor presentation shall not be deemed "filed" for any purpose, including for the purposes of Section 18 of the Securities Exchange Act of 1934, as amended (the "Exchange Act"), or otherwise subject to the liabilities of that Section. The information in this Item 7.01, as well as Exhibit 99.1 and Exhibit 99.2, shall not be deemed incorporated by reference into any filing under the Securities Act of 1933, as amended, or the Exchange Act regardless of any general incorporation language in such filing.

#### Item 9.01 Financial Statements and Exhibits.

(d) Exhibits

Exhibit No.	Description
99.1 99.2	Press Release issued June 4, 2018. Investor Presentation dated June 4, 2018.

#### SIGNATURES

Pursuant to the requirements of the Securities Exchange Act of 1934, the Registrant has duly caused this report to be signed on its behalf by the undersigned hereunto duly authorized.

#### Global Medical REIT Inc.

/s/ Jamie A. Barber Jamie A. Barber Secretary and General Counsel

Dated: June 4, 2018



#### GLOBAL MEDICAL REIT INC. ANNOUNCES ELECTION OF LORI WITTMAN TO ITS BOARD OF DIRECTORS

Bethesda, MD – June 4, 2018 – Global Medical REIT Inc. (NYSE: GMRE) (the "Company"), a Maryland corporation engaged primarily in the acquisition of licensed, state-of-the-art, purpose-built healthcare facilities and the leasing of these facilities to strong clinical operators with leading market share, today announces the election of Lori Wittman to the Company's Board of Directors (the "Board"), effective as of May 30, 2018. Ms. Wittman will serve as the Chairperson of the Audit Committee and will also serve as a member on the Compensation Committee. Ms. Wittman replaces Mr. Kurt Harrington following the Board's decision to not re-nominate him due to personal scheduling conflicts in 2018 which would have negatively impacted his ability to participate in Board and committee activities.

Ms. Wittman has over 35 years of real estate experience and since September 2017 has served as the Chief Financial Officer and as a member of the Board of Directors of Big Rock Partners Acquisition Corp. Prior to that, from 2015 to 2017, Ms. Wittman was the Chief Financial Officer of Care Capital Properties, Inc. (NYSE: CCP) ("Care Capital"), a public healthcare REIT with a diversified portfolio of triple-net leased properties focused on the post-acute sector, which merged with Sabra Healthcare REIT, Inc. in 2017. While at Care Capital, Ms. Wittman was responsible for all accounting, reporting, internal control, tax, capital markets, investor relations and marketing activities. Prior to Care Capital, Ms. Wittman was Senior Vice President of Capital Markets and Investor Relations at Ventas, Inc. ("Ventas"), a REIT with a diverse portfolio of more than 1,600 assets consisting of senior housing communities, medical office buildings, skilled nursing facilities, hospitals and other properties. While at Ventas, Ms. Wittman oversaw all capital markets, investor relations and marketing activities and was responsible for Ventas' corporate analyst team. Prior to her time at Ventas, Ms. Wittman served in a number of finance, accounting and capital markets-related roles at various companies, including General Growth Properties, Big Rock Partners, LLC and Heitman Financial. She has been a member of the Board of Directors of IMH Financial Corporation ("IMH"), a real estate investment and finance company, since July 2014, and currently serves as a member of the Audit Committee and as Chairperson of the Compensation Committee of IMH.

Jeff Busch, the Company's Chairman of the Board and Chief Executive Officer, commented, "I want to first thank Kurt for his valuable contributions to the growth of our Company through his service on our Board and wish him well in his travels. As we move forward, we are thrilled to have someone of Lori's caliber join our Board. She has tremendous experience in the public REIT sector highlighted by her extensive financial and capital markets work. At Global Medical, we view our Board as a key source of value and the election of Lori to this group will only serve to increase that value. On behalf of the management team and the other directors, I welcome Lori to our team."

#### About Global Medical REIT Inc.

Global Medical REIT Inc. is a Maryland corporation engaged primarily in the acquisition of licensed, state-of-the-art, purpose-built healthcare facilities and the leasing of these facilities to strong clinical operators with leading market share. The Company's management team has significant healthcare, real estate and public real estate investment trust, or REIT, experience and has long-established relationships with a wide range of healthcare providers. The Company elected to be taxed as a REIT for U.S. federal income tax purposes commencing with its taxable year ending December 31, 2016.

-OR-

#### COMPANY CONTACT:

Global Medical REIT Inc.
Danica Holley Chief Operating Officer (202) 524-6854 / danicah@globalmedicalreit.com

#### INVESTOR RELATIONS:

The Equity Group Inc.
Jeremy Hellman Senior Associate (212) 836-9626 / jhellman@equityny.com

Adam Prior Senior Vice-President (212) 836-9606 / aprior@equityny.com



#### Disclaimer



This presentation is for informational purposes only and does not constitute an offer to sell, or a solicitation of offers to purchase, Global Medical REIT Inc.'s (the "Company", or "GMRE") securities. The information contained in this presentation does not purport to be complete and should not be relied upon as a basis for making an investment decision in the Company's securities. This presentation also contains statements that, to the extent they are not recitations of historical fact, constitute "forward-looking statements." Forward-looking statements are typically identified by the use of terms such as "may," "should," "expect," "could," "intend," "plan," "anticipate," "estimate," "believe," "continue," "predict," "potential" or the negative of such terms and other comparable terminology. The forward-looking statements included herein are based upon the Company's current expectations, plans, estimates, assumptions and beliefs that involve numerous risks and uncertainties. Assumptions relating to the foregoing involve judgments with respect to, among other things, future economic, competitive and market conditions and future business decisions, all of which are difficult or impossible to predict accurately and many of which are beyond the Company's control. Although the Company believes that the expectations reflected in such forward-looking statements are based on reasonable assumptions, the Company's actual results and performance could differ materially from those set forth in the forward-looking statements due to the impact of many factors including, but not limited to, those discussed under "Risk Factors" in the Company's Annual Report on Form 10-K and Quarterly Reports on Form 10-Q and any prospectus or prospectus supplement filed with the Securities and Exchange Commission. The Company undertakes no obligation to update or revise any such information for any reason after the date of this presentation, unless required by law.

This presentation includes information regarding certain of our tenants, which are not subject to SEC reporting requirements. The information related to our tenants contained in this report was provided to us by such tenants or was derived from publicly available information. We have not independently investigated or verified this information. We have no reason to believe that this information is inaccurate in any material respect, but we cannot provide any assurance of its accuracy. We are providing this data for informational purposes only.

### **Company Highlights**



#### **Differentiated Strategy**

- Leverage long-term demographic tailwinds by focusing on the increasing specialization and localization of healthcare delivery
- · Own facilities providing mission critical services with strong physician operators
- · Build a diversified, institutionally liquid portfolio with attractive yields

#### Disciplined Execution

- · Physician and real estate focused underwriting model
- · Multiple layers of review and approval of acquisitions

#### Large Market Opportunity

- · Focus on high-quality assets with attractive cap rates
- · Robust investment pipeline

#### Seasoned Management Team

- Management team possesses extensive expertise in healthcare real estate acquisitions, finance, development and administration
- Average over 20 years of experience with deep relationships in the space

## **Company Highlights**



#### **Key Portfolio Statistics\***

- 70 buildings leased to 39 tenants
- 1.9M SF of Healthcare RE
- \$602M gross investment
- W.A. acquisitions cap rate of 7.8%
- 10.6 years average lease term

\* As of 4/30/18

#### **Key Stock Statistics\*\***

- \$194M Market Capitalization
- 1st Quarter Dividend = \$0.20/share
- Common Stock Outstanding = 21.6M
- 7.5% Series A Preferred Stock Outstanding\$75M

\*\* As of 6/1/2018



## **Strategy Leverages Key Dynamics in Healthcare Today**

Industry-wide demographic tailwinds support GMRE's core strategic vision



### **Increasing Demand for Localized Delivery**



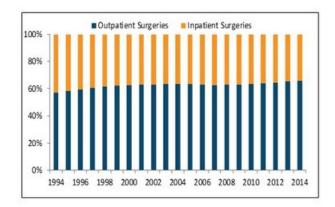
#### The Patients are Changing

#### An Aging Population...(1)

- The U.S. 65+ age group is growing faster than the country's population
  - ~10,000 Baby Boomers turn 65 every day
  - By 2030, older adults will make up 20% of the American population, up from 13% today
- Approximately 90% of adults over 65 have one or more chronic condition; this includes diabetes, heart disease, arthritis, depression, and hypertension
- About 25% of Baby Boomers expect to live past age 90, which will require more medical attention

#### ... Requires Conveniently Located Healthcare(2)

- According to the 2017 CVS Health Institute survey, individuals aged 65+ want to be independent as long as possible
  - 79% of survey participants noted that they plan to "age in place," either alone or with a spouse or family member
- 96% of seniors rated convenient location as somewhat important or very important to their healthcare decisions



Source: Analysis of American Hospital Association Annual Survey data. 2014, for community hospitals. US Census Bureau: National and State Population Estimates. July 1, 2014. (1) The Bider Care Workforce Alliance. 2013. (2) OVS Health Institute, 2017.



### Positions us to Benefit From Overall Industry Tailwinds

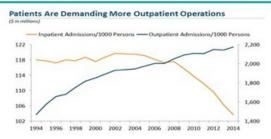
#### Shifting Demographics and Consumer Preferences Spur Healthcare Industry Growth

#### **Projected Aging of US Population**



- 65+ age group expected to double between 2015 and 2060
- 85+ age group expected to triple between 2015 and 2060
- Use of healthcare dramatically increases with age
- GMRE targets practice types frequently utilized by older demographics: cardiovascular treatment, eye surgery, gastroenterology, oncology treatment and orthopedics

#### Changing Consumer Preferences Are A Major Factor In GMRE'S Property Selection



Source: American Hospitals Association Annual Survey for community hospitals



### **Disciplined Yet Opportunistic Acquisition Criteria**

## We seek acquisition opportunities which score favorably across each of our primary assessment areas

#### - Tenants

- Strong providers with leading market share
- ✓ Rent guarantees and other credit protection
- ✓ Specialization in age-related procedures
- ✓ Operators with regional footprints
- Strong and diversified payor mix and history

#### **Facilities**

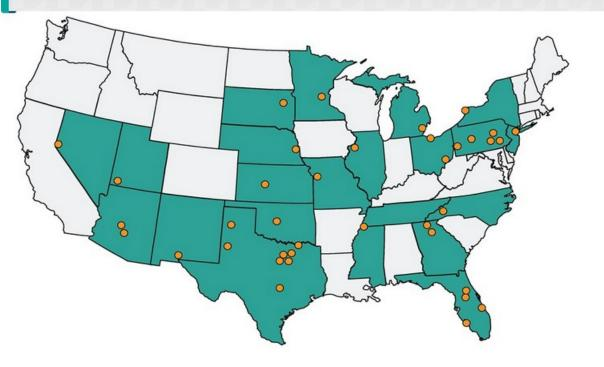
- ✓ Institutional quality
- ✓ Purpose-built real estate
- Single tenant focus with selective multi-tenant acquisitions
- Class A / Recent construction or renovation
- ✓ Amenitized patient areas
- ✓ Convenient access / location
- Long-term leases with annual rent escalations

#### Markets / Locations

- Healthcare market with clear and quantifiable competitive dynamics
- Positioned to benefit from ongoing decentralization trends in healthcare
- ✓ Proximity to related resources
- Long-term positive demand drivers (population growth and demographics)
- ✓ Barriers to competition

## **Portfolio Locations**





Data as of April 30, 2018.

## **Portfolio of Established Strong Health Care Operators**



Not-For-Profit Health System **Affiliations** 

























For-Profit Systems **Affiliations** and Surgical Operator **Partnerships** 
































**Dominant** Local Physician Groups























## **High Quality Portfolio**



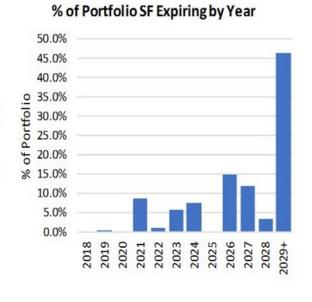
### Newer buildings, strong tenant affiliations, convenient locations, long-term leases

#### **Key Portfolio Statistics**

Total Buildings		70
Total Tenants		39
Total Annualized Cash Rent	\$	46,418,947
Total Square Footage		1,868,344
W.A. Lease Term		10.6
W.A. Rent Escalations		2.1%
W.A. Rent Coverage at Acquisition	(1)	4.0x

#### **Tenant Affiliation or Property Location**

Catagoni	D. Dans
Category	By Rent
(A) On Campus or Adjacent	32%
(B) Health System Affiliated	49%
(C) On Campus or Affiliated	63%
(D) Medical Office Park	19%
(E) Retail Center	24%
(F) National Surgical Operator	20%
(A), (B), (D), (E) or (F)	86%

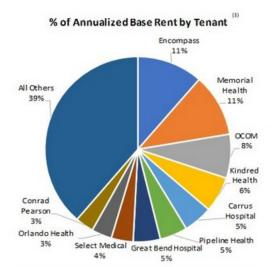


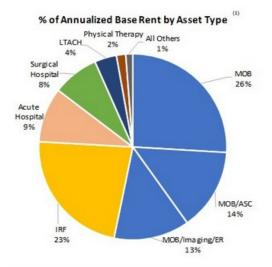
Source: GMRE data as of 4/30/18

<sup>[1]</sup> For purposes of calculating our portfolio weighted-average EBITDARM coverage ratio at acquisition ("Rent Coverage Ratio"), we: (i) did not include our medical office building and other non-hospital tenants that are themselves credit rated or are subsidiaries of credit-rated health systems, (ii) where applicable, added back physician compensation in determining EBITDARM for each tenant and (iii) excluded the Rent Coverage Ratio for our City Hospital at White Rock acquisition, as this property has a new tenant with a new business model and, therefore, we believe historical financial information for this property is not relevant.

## **Portfolio Dashboard**





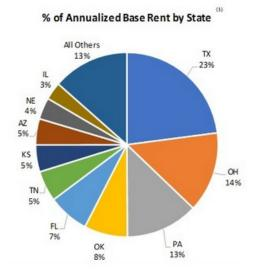


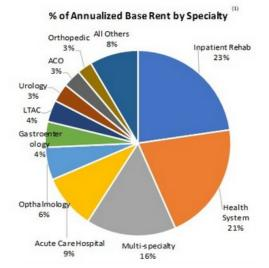
As of 4/30/2018

<sup>(1)</sup> Monthly base rent for April 2018 multiplied by 12.

## **Portfolio Dashboard**







As of 4/30/2018
(1) Monthly base rent for April 2018 multiplied by 12.

## **Annualized Rent Revenue Growth By Quarter**





Most Recent Four Quarters: Average Annualized Rent Revenue Added Per Quarter = \$5.86 million

Source: Company SEC filings

## Case Study: Memorial Health System (MHS)



#### **Key Statistics**

Asset Type	Campus with four Medical Office Buildings
Gross Leasable Area	155,600
Year Built	2011, 2013, 2014, and 2017
City/MSA	Belpre / Parkersburg-Marietta-Vienna WV-Ol
Leased Occupancy	100%
W.A. Lease Term	11.0 years
Purchase Price	\$64.2 million

#### Four Facilities and ROFO for Future Cancer Center

- MHS (Fitch BB-) operates the 199-bed Marietta Memorial Hospital (MMH), a 25-bed critical access hospital, nine outpatient care centers and 26 MOBs and clinics in southeast Ohio
- The Belpre Campus is MHS's third and newest campus with services that include a 24-hour ER (with 34,400 visits in 2017), a cancer center, full diagnostics, a multi-specialty clinic, spine & joint specialists, a wellness center and community education
- The Strecker Cancer Center (SCC) is home to MHS's flagship cancer treatment services and one of Ohio's most comprehensive oncology programs; upon completion of a new 80,000-square-foot facility currently under construction, MHS will relocate the SCC from Marietta to the Belpre Campus

#### New Campus for Rapidly-Growing Health System



#### Leading Provider with 200+ Employed Physicians

- MMH has over 2,500 employees and 211 accredited physicians, which account for more than 90% of the physicians in their Primary Service Area
- In fiscal 2017, MHS had total operating revenue of approximately \$448 million, an increase of 35.2% over fiscal 2014 revenues of \$332 million
- MHS has a leading market share of 70% in its Ohio service area and a growing market share of 25% in West Virginia

## Case Study: NOMS Sale-Leaseback



#### **Key Statistics**

Asset Type	Medical Office and Imaging Center
Gross Leasable Area	25,893
Year Built	2018
EBITDARM / Rent	2.9x average at purchase
Leased Occupancy	100%
Lease Expiration	February 2030
Purchase Price	\$8.3 million

#### New Facility with Existing Tenant

- Newly-constructed primary care clinic and imaging center located on a major thruway in Fremont, OH
- Build-to-suit healthcare facility tenanted by Northern Ohio Medical Specialists (NOMS)
- At close, NOMS entered into a 12-year NNN lease with annual rent of \$23.50 per square foot, with annual rent escalations of 2.5%
- GMRE acquired its first building from NOMS in October 2016 and has grown the landlord-tenant relationship to include 82,000 square feet and \$19.5 million in transactions

#### State of the Art Facility



#### **Locally Dominant Tenant**

- NOMS is a multi-specialty physician group with over 200 providers, 31 specialties, 24 cities in Northern Ohio
- Formed in 2001, NOMS has grown rapidly, experiencing double-digit annual revenue growth as it adds physicians and specialists to their group
- In 2013, NOMS became 1 of 35 advanced ACOs in the country and was a pioneer in the implementation of the Medicare Access and CHIP Reauthorization Act (MACRA)
- Since mid-2015, NOMS grew from 60 providers to more than 200, with most of that growth in the Toledo and Cleveland areas

### Leadership



#### JEFFREY BUSCH, Chairman, Chief Executive Officer and President

- . Over 20 years of experience in healthcare, real estate development, management and investment
- · Former assistant to the U.S. Secretary of Housing & Urban Development
- United States Special Representative to United Nations in Geneva
- Developed large-scale residential, commercial, hospitality and retail properties

#### ROBERT KIERNAN, Chief Financial Officer and Treasurer

- Over 30 years of experience in financial accounting, reporting and management, including extensive experience in SEC reporting and Sarbanes-Oxley compliance
- Served as the Senior Vice President, Controller and Chief Accounting Officer of FBR & Co. ("FBR")(NASDAQ: FBRC) beginning in October 2007
- Prior role as Senior Vice President, Controller and Chief Accounting Officer of Arlington Asset Investment Corp. (NYSE: AI)
- Previously Senior Manager in the assurance practice at Ernst & Young

#### ALFONZO LEON, Chief Investment Officer

- Over 17 years of experience in real estate finance and has completed \$3 billion of transactions
- Prior experience as principal at investment advisor to pension funds and investment banker representing healthcare systems, developers and REITs
- · Healthcare real estate investment banker for Cain Brothers
- Acquired \$800 million in multi-family, office, medical office, and industrial property on behalf of institutional investors while at LaSalle Investment

#### DANICA HOLLEY, Chief Operating Officer

- Management and business development experience spans more than 18 years
- More than a decade of experience managing multinational teams for complex service delivery across disciplines
- More than 8 years in healthcare programs and infrastructure as Executive Director of Safe Blood International

#### JAMIE BARBER, General Counsel and Corporate Secretary

- More than a decade of experience with SEC compliance and reporting matters, corporate governance, investment banking and REIT-related capital markets
- Served as Associate General Counsel of FBR
- Prior role as Senior Associate REIT Capital Markets at Hunton & Williams LLP, where he represented public REITs in conjunction with their SEC compliance requirements, corporate governance matters, offerings of equity and debt securities and merger and acquisition transactions
- Previously with Sullivan & Cromwell LLP and KPMG

### **Independent Directors**



## Majority independent Board with strong backgrounds in healthcare, real estate and capital markets

#### Henry Cole

- President of Global Development International, providing development support and oversight for initiatives in medical and healthcare programs (e.g. Instant Labs Medical Diagnostics, MedPharm & MPRC Group)
- Former President and Founder of international programs at The Futures Group International, a healthcare consulting firm
- Director of International Health and Population Programs for GE's Center for Advanced Studies
- Yale (B.S.); Johns Hopkins (MA)

#### Matthew Cypher, Ph.D.

- Director of the Steers Center for Global Real Estate and Atara Kaufman Professor of Real Estate at Georgetown University's McDonough School of Business
- Former director at Invesco Real Estate (NYSE: IVR) where he was responsible for oversight of the Underwriting Group, which acquired \$10.2 billion worth of
  institutional real estate
- Underwrote \$1.5 billion of acquisitions and oversaw the Valuations group, which marked to market invesco's more than \$13 billion North American portfolio
- Penn State University (B.S.); Texas A&M University (M.S. and Ph.D.)

#### Lori Wittman

- Served as the Chief Financial Officer for Care Capital Properties, Inc. (NYSE: CCP) ("Care Capital"), a publicly-traded REIT which was originally formed as a spin-off
  from Ventas, Inc. (NYSE: VTR) ("Ventas") and owned over 340 healthcare properties nationwide and had an enterprise value of approximately \$3.5 billion prior to
  its acquisition by Sabra Healthcare in August 2017.
- University of Chicago (M.B.A., Finance & Accounting); University of Pennsylvania (M.C.P., Housing & Real Estate Finance) Clark University (B.A.)

#### **Ronald Marston**

- Founder and CEO of Health Care Corporation of America (HCCA) Management Company, originally a subsidiary of Hospital Corporation of America (HCA)
- 30+ years in international healthcare focused on healthcare systems with prior experience developing the Twelfth Evacuation Hospital in Vietnam
- Tennessee Technological University (B.S.); California Western University (Ph.D.)

#### Dr. Roscoe Moore

- . Rear Admiral (Retired) and Chief Veterinary Medical Officer of United States Public Health Service
- Former Assistant United States Surgeon General, point person for global development support with a focus on less developed countries
- . Epidemic Intelligence Service Officer with the U.S. Centers for Disease Control and Prevention (CDC)
- . Chief epidemiologist with the Centers of Devices and Radiological Health in the US Food and Drug Administration (FDA)
- Tuskegee University (B.S. & DVM); University in Michigan (M.P.H.); Johns Hopkins University (Ph.D.)

### **Interested Directors**



#### Jeffrey Busch, Chairman

- Over 20 years of experience in healthcare, real estate development, management and investment
- Former assistant to the U.S. Secretary of Housing & Urban Development
- United States Special Representative to United Nations in Geneva
   Developed large-scale residential, commercial, hospitality and retail properties

#### Zhang Jingguo, Director

- Approximately 20 years experience in real estate development in China

- Serves as President of Henan Real Estate Chamber of Commerce
   Co-founder of Henan Zensun Real Estate, one of the top 100 property development companies in China
   Honored with many awards as an outstanding developer and contributor to the Henan real estate industry

#### Zhang Huiqi, Director

- Supervisor for Henan Hongguang Real Estate Limited, a company engaged in property development in China
- Supervisor for Henan Zensun Corporate Development Company Limited, a company engaged in construction and management in China
- University College London (B.S); Beijing Forestry University (B.S); University of Leicester (MA);





Property	Location	# of Buildings	Facility Type	Net Leasable Square Feet	Lease Years Remaining	Annualized Rent <sup>(1)</sup>	Annualized Rent Per Square Foot <sup>(1)</sup>	Tenant/Guarantor <sup>(2)</sup>
Memorial Health System	Belpre, OH	4	MOB/Img/ER/ASC	155,600	11.0	\$5,087,166	\$32.69	Marietta Memorial
Orlando Health	Orlando, FL	5	МОВ	59,644	4.5	\$1,340,221	\$22.47	Orlando Health
City Hospital at White Rock	Dallas, TX	1	Acute-Care Hospital	236,314	19.8	\$2,230,000	\$9.44	Pipeline East Dallas
Gainesville Eye	Gainesville, GA	1	MOB/ASC	34,020	11.8	\$776,336	\$22.82	SCP Eyecare Services
Northern Ohio Medical Specialists	Fremont, OH	1	MOB/Img	25,893	11.8	\$608,486	\$23.50	Northern Ohio Medical Specialists
Fresenius Kidney Care	Moline, IL	2	МОВ	27,173	13.0	\$548,082	\$20.17	Quad City Nephrology/Fresenius Medical Care Holdings
Zion Eye Institute	St. George, UT	1	MOB/ASC	16,000	11.7	\$400,000	\$25.00	Zion Eye Institute
Respiratory Specialists	Wyomissing, PA	1	МОВ	17,598	9.6	\$404,754	\$23.00	Berks Respiratory
Amarillo Bone & Joint Clinic	Amarillo,TX	1	МОВ	23,298	11.6	\$594,099	\$25.50	Amarillo Bone & Joint Clinic
Kansas City Cardiology	Lee's Summit, MO	1	МОВ	12,180	6.7	\$275,000	\$22.58	Kansas City Cardiology
Texas Digestive	Fort Worth, TX	1	мов	18,084	10.2	\$431,325	\$23.85	Texas Digestive Disease Consultants

Data as of April 30, 2018.
(3) Monthly base rent at April 30, 2018 multiplied by 12. Accordingly, this methodology produces an annualized amount as of a point in time but does not take into account future contractual rental rate increases.
(2) Certain guarantees are for less than 100% of the contractual rental payments.



Property	Location	# of Buildings	Facility Type	Net Leasable Square Feet	Lease Years Remaining	Annualized Rent <sup>(1)</sup>	Annualized Rent Per Square Foot <sup>(1)</sup>	Tenant/Guarantor <sup>(2)</sup>
Albertville Medical Building	Albertville, MN	1	мов	21,486	10.7	\$481,072	\$22.39	Stellis Health
Heartland Clinic	Moline, IL	1	MOB/ASC	34,020	15.2	\$891,601	\$26.21	Heartland Clinic
Central Texas Rehabilitation Clinic	Austin, TX	1	IRF	59,258	9.0	52,884,650	548.68	CTRH, LLC / Kindred Health
Conrad Pearson Clinic	Germantown, TN	1	MOB/ASC	33,777	6.0	\$1,488,205	\$44.06	Urology Center of the South/Physician guarantees
Cardiologists of Lubbook	Lubbock, TX	1	МОВ	27,280	11.3	\$600,160	\$22.00	Lubbock Heart Hospital/Surgery Partners, Inc.
Carrus Specialty Hospital	Sherman, TX	1	IRF/LTACH	69,352 <sup>(3)</sup>	19.2	\$2,346,140	\$33.83	SDB Partners, LLC
Lonestar Endoscopy	Flower Mound, TX	1	ASC	10,062	8.4	\$294,129	\$29.23	Lonestar Endoscopy Center, LLC
Unity Family Medicine	Brockport, NY	1	мов	29,497	12.6	\$620,653	\$21.04	Unity Hospital of Rochester
Great Bend Regional Hospital	Great Bend, KS	1	Acute Hospital	63,978	13.9	\$2,186,625	\$34.18	Great Bend Regional Hospital, LLC, Nueterra Holdings, LLC, physician guarantees
Oklahoma Center for Orthopedic & Multi-Specialty Surgery	Oklahoma City, OK	3	Surgical Hospital/ Physical Therapy/ASC	97,406	15.0	\$3,561,153	\$36.56	OCOM/INTEGRIS; USPI; physician guaranty
Southlake Heart & Vascular Institute	Clermont, FL	1	МОВ	18,152	4.5	\$368,716	\$20.31	Orlando Health, Southlake Hospital, Vascular Specialists of Central Florida

Data as of April 50, 2018.
(1) Monthly base rent at April 30, 2018 multiplied by 12. Accordingly, this methodology produces an annualized amount as of a point in time but does not take into account future contractual rental rate increases.
(2) Certain guarantees are for less than 100% of the contractual rental payments.
(3) Does not include 12,000 square feet of shell space.
21



Property	Location	# of Buildings	Facility Type	Net Leasable Square Feet	Lease Years Remaining	Annualized Rent <sup>(3)</sup>	Annualized Rent Per Square Foot <sup>(1)</sup>	Tenant/Guarantor <sup>(2)</sup>
Thumb Butte Medical Center	Prescott, AZ	1	МОВ	12,000	8.8	\$370,800	\$30.90	Thumb Butte Medical Center/Physician Guaranty
Las Cruces Orthopedic	Las Cruces, NM	1	мов	15,761	10.8	\$361,715	\$22.95	Las Cruces Orthopedic Associates
Geisinger Specialty Care	Lewisburg, PA	1	MOB/Img	28,480	5.0	\$544,230	\$19.11	Geisinger Health
outhwest Florida Neurological & Rehab	Cape Coral, FL	1	МОВ	25,814	8.8	\$539,771	\$20.91	Southwest Florida Neurosurgical Associates
Encompass Mechanicsburg	Mechanicsburg, PA	1	IRF	78,836	3.0	\$1,877,298	\$23.81	Encompass
Encompass Altoona	Altoona, PA	1	IRF	70,007	3.0	\$1,671,760	\$23.88	Encompass
Encompass Mesa	Mesa, AZ	1	IRF	51,903	6.5	\$1,761,936	\$33.95	Encompass
Piedmont Healthcare	Ellijay, GA	3	мов	44,162	8.2	\$364,224	\$8.25	Piedmont Mountainside Hospital Inc.
Carson Medical Group Clinic	Carson City, NV	2	мов	20,632	5.5	\$354,320	\$17.17	Carson Medical Group
Northern Ohio Medical Specialists	Sandusky, OH	8	мов	55,760	9.5	\$863,544	\$15.49	Northern Ohio Medical Specialist
Brown Clinic	Watertown, SD	3	MOB/Img	46,646	13.4	\$721,310	\$15.46	Brown Clinic
East Orange General Hospital	East Orange, NJ	1	мов	60,442	8.4	\$961,753	\$15.91	Prospect Medical Holdings, Inc.

Data as of April 30, 2018.

Certain guarantees are for less than 100% of the contractual rental payment

<sup>(1)</sup> Monthly base rent at April 30, 2018 multiplied by 12. Accordingly, this methodology produces an annualized amount as of a point in time but does not take into account future contractual rental rate increases



Property	Location	# of Buildings	Facility Type	Net Leasable Square Feet	Lease Years Remaining	Annualized Rent <sup>(1)</sup>	Annualized Rent Per Square Foot <sup>(2)</sup>	Tenant/Guarantor <sup>(2)</sup>	
Berks Physicians & Surgeons	Wyomissing, PA 1		МОВ	17,000	8.2	\$449,480	\$26.44	Berks Eye Physicians & Surgeon	
Berks Eye Surgery Center	Wyomissing, PA	1	ASC	6,500	8.2	\$240,565	\$37.01	Berkshire Eye	
Marina Towers	Melbourne, FL	1	MOB/Img	75,899	7.9	\$1,126,769	\$14.85	Marina Towers, LLC/First Choice Healthcare Solutions, Inc.	
Surgical Institute of Michigan	Detroit, MI	1	MOB/ASC	15,018	7.9	\$399,238	\$26.28	Surgical Institute of Michigan/Surgical Management Professionals	
Star Medical Center (8)	Plano, TX	1	Surgical Hospital	24,000	17.8	\$1,278,000	\$53.25	Star Medical Center/Lumin Health	
Gastro One	Memphis, TN	6	MOB/ASC	52,266	9.7	\$1,322,750	\$25.31	Gastroenterology Center of the MidSouth	
Associates in Ophthalmology	West Mifflin, PA	1	MOB/ASC	27,193	12.4	\$783,653	\$28.82	Associates Surgery Centers, LLC, Associates in Ophthalmology, Ltd.	
Orthopedic Surgery Center of Asheville	Asheville, NC	1	ASC	8,840	3.9	\$244,750	\$27.69	OrthopedicSurgeryCenter of Ashville/Surgery Partners	
Select Medical Hospital	Omaha, NE	1	LTACH	41,113	5.3	\$1,762,512	\$42.87	Select Specialty Hospital – Omaha Inc./Select Medical Corporation	
Total Portfolio/Average		70		1,868,334		\$46,418,947	\$24.84		

Data as of April 30,2018.
(3) Monthly base nest at April 30,2018 multiplied by 12. Accordingly, this methodology produces an annualized amount as of a point in time but does not take into account future contractual rental rate increases.
(3) In April 2018, MedOne Texas acquired all of the assets of Lumin Health, LLC, which is the parent company of Star Medical Center

# Consolidated Statements of Operations (unaudited, in thousands, except per share amounts)



		Three Months	Ended N	March 31,
	_	2018	_	2017
Revenue				
Rental revenue	\$	10,488	\$	4,629
Expense recoveries		1,068		
Other income		8		30
Total revenue		11,564	_	4,659
Expenses				
Acquisition fees		117		942
General and administrative		1,005		1,595
Operating expenses		1,105		23
Management fees – related party		1,081		627
Depreciation expense		2,906		1,346
Amortization expense		765		344
Interest expense		2,684	_	1,100
Total expenses	_	9,663	_	5,977
Net income (loss)	\$	1,901	\$	(1,318)
Less: Preferred stock dividends		(1,455)		
Less: Net income attributable to noncontrolling interest		(35)	_	
Net income (loss) attributable to common stockholders	\$	411	\$	(1,318)
Net income (loss) attributable to common stockholders per share – basic and				
diluted	\$	0.02	\$	(0.07)
Weighted average shares outstanding – Basic and Diluted		21,631		17,606

# Consolidated Balance Sheets (unaudited, in thousands)



		A		s of	
	M	arch 31, 2018	Dec	ember 31, 2017	
Assets					
Investment in real estate:					
Land	5	52,301	5	42,701	
Building		436,185		384,338	
Site improvements		5,590		4,808	
Tenant improvements		9,201		8,010	
Acquired lease intangible assets		34,034		31,650	
		537,311		471,507	
Less: accumulated depreciation and amortization		(17,420)	100	(13,594)	
Investment in real estate, net		519,891		457,913	
Cash and cash equivalents		3,351		5,109	
Restricted cash		4,050		2,005	
Tenant receivables		1,253		704	
Escrow deposits		2,508		1,638	
Deferred assets		5,171		3,993	
Deferred financing costs, net		3,105		2,750	
Other assets		527		459	
Total assets	5	539,856	5	474,571	
Liabilities and Stockholders' Equity					
Liabilities:					
Revolving credit facility	S	229,150	s	164,900	
Notes payable, net of unamortized discount of \$898 and \$930 at March 31, 2018 and December 31, 2017,					
respectively		38,577		38,545	
Accounts payable and accrued expenses		4,125		2,020	
Dividends payable		5,826		5,638	
Security deposits and other		4,912		2,128	
Due to related parties, net		1,035		1,036	
Acquired lease intangible liability, net		1,488		1,291	
Total liabilities	22	285,113		215,558	
Stockholders' equity:					
Preferred stock, \$0.001 par value, 10,000 shares authorized; 3,105 issued and outstanding at March 31, 2018 and					
December 31, 2017 (liquidation preference of 577,625 at March 31, 2018 and December 31, 2017)		74,959		74,959	
Common stock, \$0.001 par value, \$00,000 shares authorized; 21,631 shares issued and outstanding at March 31,					
2018 and December 31, 2017		22		22	
Additional paid-in capital		205,788		205,788	
Accumulated deficit	100	(38,349)	100	(34,434)	
Total Global Medical REIT Inc. stockholders' equity		242,420		246,335	
Noncontrolling interest		12,323		12,678	
Total stockholders' equity	277	254,743	130	259,013	
		539.856		474.571	

## Reconciliation of FFO and AFFO (unaudited, in thousands, except per share amounts)



		Three Months	End ed	March 31,	
	_	2018		2017	
Net income (loss)	\$	1,901	\$	(1,318)(1)	
Less: Preferred stock dividends		(1,455)		-	
Depreciation and amortization expense		3,671		1,690	
Amortization of above (below) market leases	100	113	<u> </u>	(8)	
FFO	\$	4,230	\$	364	
Acquisition fees		117		942	
Straight line deferred rental revenue		(1,173)		(383)	
Stock-based compensation expense		182		420	
Amortization of deferred financing costs	-	430		159	
AFFO	\$_	3,786	\$	1,502	
Net income (loss) attributable to common stockholders per share – basic and diluted	s	0.02	\$	(0.07)	
FFO per Share	5	0.18	\$	0.02	
AFFO per Share	\$_	0.16	\$	0.09	
Weighted Average Shares and Units Outstanding – basic and diluted		23,384		17,606	
Reconciliation of Weighted Average Shares and Units Outstanding:					
Weighted Average Common Shares		21,631		17,606	
Weighted Average OP Units		1,246			
Weighted Average LTIP Units		507			
Weighted Average Shares and Units Outstanding – basic and diluted	_	23,384	_	17,606	

<sup>&</sup>lt;sup>(3)</sup>This amount reflects the correction of \$1,223 of costs incurred in connection with the Company's amended revolving credit facility that were erroneously expensed and included in the General and Administrative line item within the Company's Consolidated Statement of Operations for the three months ended March 31, 2017.